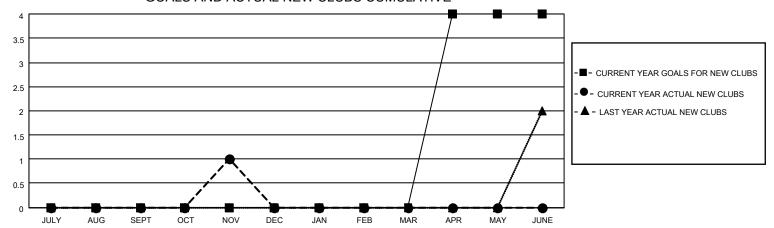
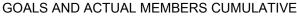
MONTHLY MEMBERSHIP PROGRESS REPORT

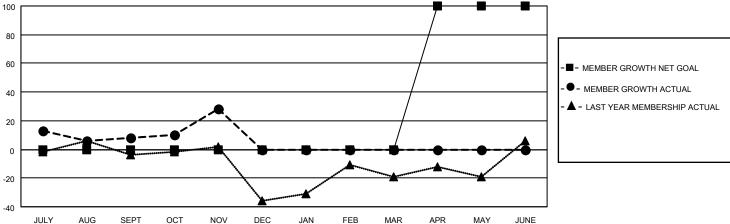
LOCATION NEVADA District 46 Results as of: 11/30/2022

Clubs RESULTS FOR 2022-2023				Members RESULTS FOR 2022-2023			
JULY/AUG/SEPT	0	0	0	JULY/AUG/SEPT	0	60	47
OCT/NOV/DEC	0	1	0	OCT/NOV/DEC	0	35	12
JAN/FEB/MAR	0	0	0	JAN/FEB/MAR	0	0	0
APR/MAY/JUNE	4	0	0	APR/MAY/JUNE	100	0	0

GOALS AND ACTUAL NEW CLUBS CUMULATIVE







DROPPED CLUBS: 0		21 CLUBS OF 43 ADDED 1 OR MORE NEW MEMBERS	GENDER DISTRIBUTION		
		WORE NEW WEINBERS	MALE	551 (54.34%)	
			FEMALE	463 (45.66%)	
DROPPED MEMBERS			NON BINARY	0 (0.00%)	
			PREFER NOT TO ANSWER 0 (0.00%)		
DECEASED	7				
CLUB CANCELLED	0	CLICK HERE FOR CUMULATIVE	TOTAL FAMILY UNIT MEMBERS	196	
OTHER	52	MEMBERSHIP DATA			
TOTAL 59			FAMILY MEMBERS PAYING HALF DUES 101		